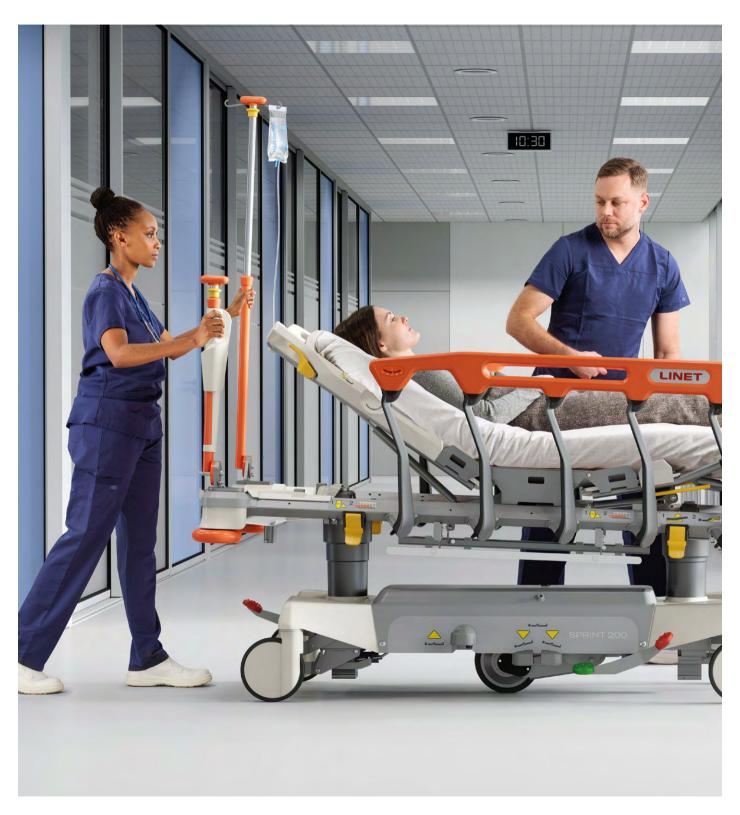
# SPRINT 200

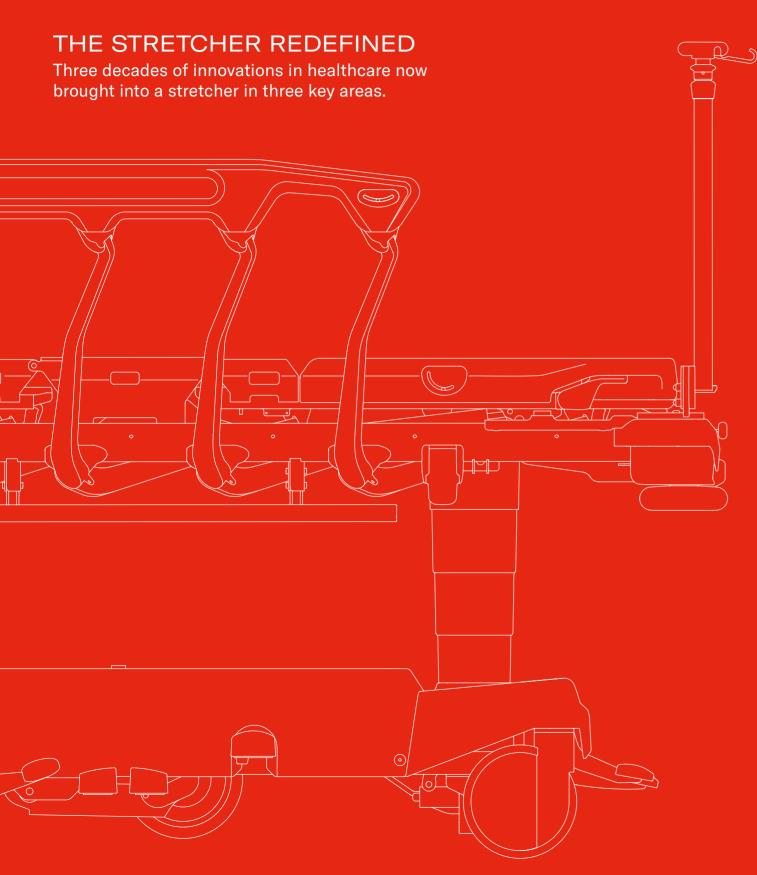


The Stretcher Redefined



Premium Hydraulic Emergency and Transport Stretcher

# SPRINT 200



### SAFETY PROVEN IN MILLION CARE BEDS **BROUGHT TO A STRETCHER**



Multizone Bed Exit the staff the patient leaves the bed.



16% Reduction of peak monitoring system notifies pressure in the pelvic area thanks to Ergoframe<sup>®</sup>.14



0.5 kg Precision scales to measure patient weight.



Mobi-lift® Handle supports the patient when getting off the stretcher.

#### **ERGONOMIC DRIVE THAT GOES** THE DISTANCE



Push of a Button needed to drive the stretcher thanks to i-Drive Power®.



11 km Driving Distance without the need to charge.



77% less than recommended initial push force without motorized castor (FlexiDrive®).6



Constant ergonomic position thanks to IV&Drive®.6

### LEADING-EDGE DESIGN AND MATERIALS



2.2× more than recommended force resistance of siderails.<sup>10</sup>



5× more than recommended force resistance of IV poles.6



Seamless Design for easier cleaning and infection control.



Zero Transfer Gap thanks to Zerogap siderail concept.



# **SOLUTIONS OVERVIEW**

# ENHANCED PATIENT OUTCOME



#### **FALLS PREVENTION**

To prevent patient falls, Sprint 200 offers mobilization support, secure siderails and bed exit feature.



#### SUPPORT PATIENT RECOVERY

Sprint 200 offers multiple positions to help the patient and the Reactive mattress to redistribute pressure.



#### IMPROVE PATIENT EXPERIENCE

Patients can feel comfortable due to Advanced mattress options and Ergoframe® that reduces pressure, shear and friction forces.





#### **EASY PATIENT TRANSPORTATION**

Features like IV&Drive®, i-Drive Power® and EasyBrake® improve ergonomics of the transport and make it more efficient.



# SIMPLIFY CAREGIVERS' PROCEDURES

Sprint 200 helps the caregivers with their daily procedures like patient weighing and lateral patient transfer.



# HOSPITAL OPERATION EFFICIENCY

Medical equipment needs to be durable and reliable. Sprint 200 is built and tested to withstand the most demanding conditions.

PRINT 200 LINET | SPRINT 200



# **EASY PATIENT TRANSPORTATION**

## **CHALLENGE**

- Patient transport can lead to musculoskeletal injuries development.1
- Lateral transfer of patient to and from stretcher.
- Maintaining ergonomic posture during transport.

35.000


MSDs developed in US yearly.<sup>2</sup>

38%

Of American nurses took time off because of back pain.3

56%

Of American nurses reported musculoskeletal injuries.3



## SOLUTION

## 80%

i-Drive Power® can lead to up to 80% reduction in cost of transport-related MSDs.5

# **77% LESS**

than recommended initial push forces without motorization.6

#### I-DRIVE POWER®

to a push of a button.6



#### Safety Sense

stops the stretcher when releasing hand.





#### EasyBrake®

Releasing or activating the brakes by pushing the foot lever down with clear visibility on brakes supports ergonomic working.

#### FlexiDrive® Option

Sprint 200 can be equipped with a retractable 5th wheel that utilizes a shock absorber and makes steering easier.

#### **IV&DRIVE®**



using standard push handles.

#### STRETCHER WITH IV&DRIVE®

Upright ergonomic position in any height thanks to a unique combination of IV poles and push handles.



## **CHALLENGE**

- Caregivers need accurate patient weight.
- Making processes leaner.

11.5%

Error rate estimating patient weight without scales.<sup>7</sup>

## SOLUTION



#### Precise Scales\*

- Accuracy of 0.5 kg and a battery back-up.
- No need to move the patient to another surface.
- Intuitive and easy to use.



#### ZeroGap Siderails

Transferring the patient from one surface to another represents a risk of MSD development.<sup>4</sup> Sprint 200 zero gap between two surfaces, makes it easier.



# HOSPITAL OPERATION EFFICIENCY

## **CHALLENGE**

- · Reliability of equipment.
- Need of quick service.
- Durability of equipment parts.

## **UP TO 1%**

Of the hospital budget is spent on maintenance.9

# **SOLUTION**

#### 5× MORE

than recommended force resistance of IV poles.<sup>6</sup>

#### STRONGER THAN STEEL

plastic siderails can withstand 2.2× more than recommended forces.<sup>10</sup>



#### **Durable Parts**

Sprint 200 is made of high-quality materials that were tested beyond the industry standards.

#### Easy to Clean

With columns design, smooth surfaces and accessible undercarriage, Sprint 200 is easy to clean and maintain.



# **CHALLENGE**


- Patients don't have support when exiting a stretcher.
- Most of the falls happen when the patient is unsupervised.

84.8%

Of falls happen when the patient is unsupervised.<sup>11</sup>

26.7%

Of falls are caused by patient trying to leave the bed.<sup>11</sup>



# **SOLUTION**

- Mobilization features facilitate bed exit.
- Nurses are notified when patient leaves the bed.



#### MOBI-LIFT®

The unique Mobi-lift® handle provides support during bed exit.

#### **BED EXIT MONITOR\***

- Multizone monitoring of patient.
- Can supplement patient monitoring by caregivers to prevent falls.<sup>12</sup>

#### **SECURE SIDERAILS**

- Cover 70% of patient body.
- Comfortable access for caregiver.
- SoftDrop function ensures smooth lowering.





LINET | SPRINT 200 \* Availability may vary based on market



# SUPPORT PATIENT RECOVERY

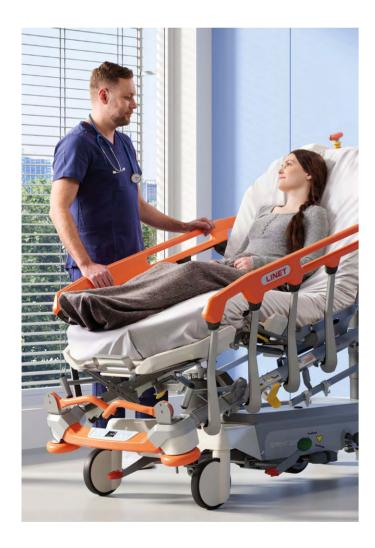
## **CHALLENGE**

- Breathing-related and cardiac difficulties.
- Emergency situations while lying on the stretcher.

# SOLUTION

#### CARDIAC CHAIR POSITION

While staying on the stretcher it is vital to make the patient comfortable. The Cardiac chair position improves the patient's breathing and cardi-ovascular functions.<sup>13</sup>



#### **MORE POSITIONS**



Trendelenburg



Anti-Trendelenburg



Vascular leg

# **SOLUTION**

# 16%

reduction in peak pressure in the pelvic area.<sup>14</sup>

#### THE POSITIVE EFFECTS OF ERGOFRAME®





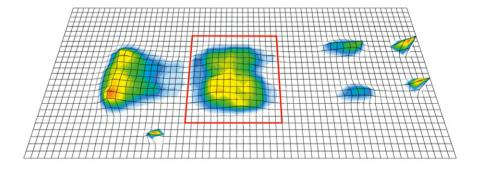
- Higher comfort
- Reduced sliding
- Minimum patient migration

13

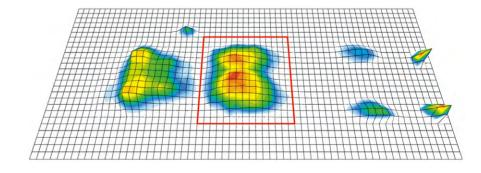
Reducing sheer forces

#### SPRINT 200

Pressure reduction in the pelvic area thanks to Ergoframe<sup>®</sup>.



## REGULAR MATTRESS PLATFORM





# IMPROVE PATIENT EXPERIENCE

# **CHALLENGE**

- Patients can spend several hours on the stretcher.
- Patients can feel discomfort.
- Not all patients fit into the stretcher.



# **SOLUTION**

Large Mattress Platform



76 cm wide and 203 cm long platform ensures that most patients will feel comfortable.

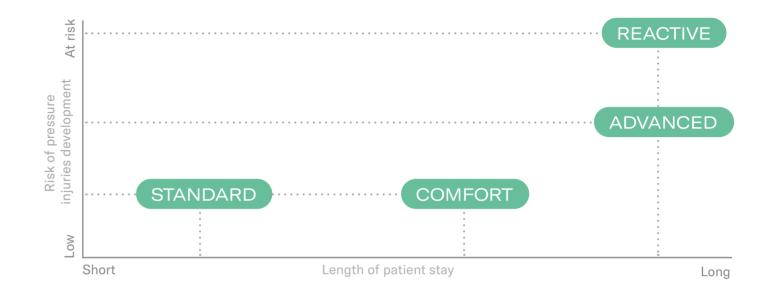
Mobi-Grips



Help the patient with self-mobilization to prevent immobility.

# **SOLUTION**

Sprint 200 recommended mattress options based on condition of the patient.<sup>14</sup>




#### **REACTIVE**



#### Reactive mattress redistributes pressure equally under the back and pelvic area in every position.

- For patients at risk of pressure injuries.
- · Viscoelastic foam layer.
- 13 cm mattress with air cells in the back and seat area.

#### **ADVANCED**




- Advanced mattress provides comfort and pressure redistribution.
- For patients at risk of pressure injuries.
- · Viscoelastic foam layer.

#### COMFORT



- Comfort mattress for longer stays.
- For patients with low risk of pressure injuries.
- · Viscoelastic foam layer.
- 13 cm 2-layer mattress.





- 13 cm 4-layer mattress.
- **STANDARD**
- Basic mattress for short patient transport.
- 10 and 13 cm 1-layer mattress.

# KEY FEATURES OVERVIEW



ANGLE INDICATORS

on siderails and backrest help with positioning.



**MOBI-GRIPS** 

provide support for self-mobilization.



MOBI-LIFT®

handle provides support during bed exit.



**SCALES** 

with precision 0.5 kg and bed exit feature.



**BUMPERS** 

protect the frame during transport.



MULTIPLE MATTRESS

options based on the condition of the patient.



**EASYBRAKE®** 

accessible from all four sides.



IV&DRIVE®

combines push handles and IV poles into one.



SAFETY SENSE

stops the stretcher when the hand is removed.



**ZEROGAP** 

siderails with SoftDrop function made from durable plastic.



**ERGOFRAME®** 

makes patient positioning more comfortable.



HYDRAULIC FOOT CONTROLS

including TR pedal at head side.



#### I-DRIVE POWER®

reduces the driving forces to a push of a button.

# TECHNICAL SPECIFICATIONS







#### **WEIGHTS**

Average Stretcher Weight	167 kg
Safe Working Load	320 kg
Maximum Patient Weight	280 kg
Maximum Mass of Mobile Hospital Bed	495 kg





#### **CUSTOMIZATION OPTIONS**

Motorization		Mattress platform		Scales*	
i-Drive Power®	Castor diameter 21 cm	2-section	Only backrest adjustment	With scales	Precision 0.5 kg Multizone bed exit monitoring included
FlexiDrive®	Castor diameter 16 cm	4-section	Backrest, thighrest and calfrest	Without scales	No bed exit monitoring

adjustment Ergoframe®

## **ACCESSORIES\***



3-in-1 Shelf



Vertical Oxygen Bottle Holder



Box



Paper Roll Holder



Chart Holder



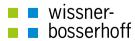
Extra IV poles

18 \*Availability may vary based on market 19

#### REFERENCES

- 1 Vinstrup J, Jakobsen MD, Madeleine P, Andersen LL. Biomechanical load during patient transfer with assistive devices: Cross-sectional study. Ergonomics. 2020 Sep;63(9):1164-1174. doi: 10.1080/00140139.2020.1764113. Epub 2020 May 21. PMID: 32362200.
- 2 bog.nurserecruiter.com, Bureau of Labor Statistics, USA, 2020
- 3 2011 American Nurses Association, Health and Safety Survey; Available from: https://www.nursingworld.org/practice-policy/work-environment/health-safety/health-safety-survey/
- 4 Waters T, Baptiste A, Short M, Plante-Mallon L, Nelson A. AORN ergonomic tool 1: Lateral transfer of a patient from a stretcher to an OR bed. AORN J. 2011 Mar;93(3):334-9. doi: 10.1016/j. aorn.2010.08.025. PMID: 21353805.
- 5 Armstrong DP, Ferron R, Taylor C, McLeod B, Fletcher S, MacPhee RS, Fischer SL. Implementing powered stretcher and load systems was a cost effective intervention to reduce the incidence rates of stret-cher related injuries in a paramedic service. Appl Ergon. 2017 Jul;62:34-42. doi: 10.1016/j.apergo.2017.02.009. Epub 2017 Feb 27. PMID: 28411738.
- 6 White paper: Best practice for patient transport in Sprint 200 for reducing WRMSDs. Own testing, data upon request.
- 7 Maskin LP, Attie S, Setten M, Rodriguez PO, Bonelli I, Stryjewski ME, Valentini R. Accuracy of weight and height estimation in an intensive care unit. Anaesth Intensive Care. 2010 Sep;38(5): 930-4. doi: 10.1177/0310057X1003800519. PMID: 20865881.

- 8 E A McConnell 1: How and what staff nurses learn about the medical devices they use in direct patient care; https://pubmed.ncbi.nlm.nih.gov/7899570/ Res Nurs Health. 1995 Apr;18(2):165-72.doi: 10.1002/nur.4770180209
- 9 Mahfoud, H., Barkany, A. E. & Biyaali, A. E. (2016). A Hybrid Decision-Making Model for Maintenance Prioritization in Health Care Systems. American Journal of Applied Sciences, 13(4), 439-450. https://doi.org/10.3844/ajassp.2016.439.450
- 10 White paper: Can plastic Sprint 200 siderails surpass steel? Own testing, data upon request.
- 11 Patient Fall Injuries During Their Hospitalisation Health Care Indicator, Mgr. Dana Jurásková, 2003
- Subermaniam K, Welfred R, Subramanian P, Chinna K, Ibrahim F, Mohktar MS, Tan MP. The Effecti-veness of a Wireless Modular Bed Absence Sensor Device for Fall Prevention among Older Inpatients. Front Public Health. 2017 Jan 9;4:292. doi: 10.3389/fpubh.2016.00292. PMID: 28119908; PMCID: PMC5220104.
- 13 Caraviello KA, Nemeth LS, Dumas BP. Using the beach chair position in ICU patients. Crit Care Nurse. 2010 Apr;30(2): S9-S11. doi: 10.4037/ccn2010425. PMID: 20360446.
- 14 White paper: Enhanced features of Sprint 200 stretcher that support the prevention of pressure injuries. Own testing, data upon request.





Members of LINET Group

LINET spol. s r.o. | Želevčice 5, 274 01 Slaný | Czech Republic phone: +420 312 576 111 | info@linet.cz | www.linet.com

