

Supporting multidisciplinary teams to build confidence, skills and knowledge in optimal maternity care



E-LEARNING

Discover our easy-to-access modules

SPECIAL OFFER for Maternity Services: Bulk log-ins for inservice training at reduced prices.

- Module 1 Midwifery Units: an introduction.
- Module 2 Personalised Care and partnership in decision-making.
- Module 3 Optimal Birth: how to safely reduce interventions.
- Module 4 Intelligent, intermittent auscultation.

CONSULTANCY AND WORKSHOPS

Explore innovative ways to enhance your midwifery unit and co-produce an improvement plan.

Do you want to increase number of births or reduce transfer rates in your unit? We can help!

We offer bespoke, collaborative consultancy packages and educational workshops for NHS Trusts.

If you're a leader or service manager of a maternity service and wish to find out more, contact us on info@munetwork.org or visit www.midwiferyunitnetwork.org

JOIN OUR COMMUNITY AND NETWORK

* www.midwiferyunitnetwork.org

@midwiferyunits | f | Midwifery Unit Network online community

or contact us on info@munetwork.org

Supporting the educational work of the Midwifery Unit Network and All 4 Maternity



	Page Number	Birth	Postnatal	Examination & Procedural
Birthing Beds	2	✓		
Birth Pools & Waterbirth	4	✓		
Hooks, Ropes & Slings	6	✓		
Birth Stools & Balls	8	✓		
Low Working Kneeler	9	✓		
Birthing Couch	10	✓		
Floor Mats, Beanbags & Pillows	10	✓		
Height Adjustable Cots	12	✓	✓	
Co-sleeper Cot	14	✓	✓	
Baby Changing	14	✓	✓	
Baby Assessment	15	✓	✓	
Weighing Scales	15	✓	✓	✓
Maternity Recliners	16	✓	1	1
Recliner Chairs	18	✓	✓	✓
Fold-Away Beds	18	✓	✓	
Sleeper Chairs	19	✓	✓	
Double Beds	20	✓	✓	
Wall Beds	21	✓	✓	
LED Sky Ceilings	22	✓	✓	✓
Starry Sky Ceiling	22	✓		
Mood Lighting	23	✓	✓	1
Chairs, Lockers & Overbed Tables	24	✓	✓	✓
Mobile Suturing Couch	26	✓		✓
Gynae Examination Couch	26			✓
Operator & Saddle Stools	26	✓		✓
2 & 3 Section Examination Couches	27			✓
Mobile Examination Lights	27	✓		✓
Tipper Tubs	28			✓
Infant Feeding Chairs	28	✓		1





SWIVELLING FOOT SECTION

The foot section of the AVE 2 never needs to be lifted off the bed. It simply lowers and stows under the bed in seconds, saving valuable time in emergency situations and avoiding the need to detach and store items.



AVE "ACTIVE" BIRTHING BED

feature to prevent women from sliding down the bed during usage.

Promoting active movement with the ability to look more like a chair than a bed, the AVE "Active" birthing bed avoids being the focal point of the room. Particularly beneficial in active birth settings, the AVE bed brings height adjustment, advanced positioning options, suturing capability, patient transfers and a unique evacuation from pool solution which eliminates the gap between bed and pool.





OCEANIS BIRTH POOL

The Oceanis birth pool is a warm, spacious pool delivering freedom of movement in water. It is supplied as standard with LED underwater lights, externally controlled pop-up waste and integrated birth seat.

The innovative "lock-in" entrance steps with handrail make entry and exit significantly easier and safer for the woman. They lock to the pool to give guaranteed stability when in use and move away on integrated wheels when not.

MPC Code: Oceanis



The external colour of the pool can also be specified to suit any room décor and under-pool lighting is available to introduce soft mood lighting to the room.





COMBIPOOL

The Combipool is a luxury birthing pool that delivers an exceptional water birth experience. The shape and aesthetics are soft and gentle, contributing to a calming birthing environment.

BIRTH POOLS & WATERBIRTH

Non-slip steps and an angled handrail provide excellent stability when entering and exiting the pool. The internal floor space is large enough to support freedom of movement and offers several pre-defined positions.

The design of the sides achieves the optimum working height for the attending professionals, minimising manual handling risks. The shaped end also allows the midwife or birth partner to get closer to the water by placing their legs underneath the rim.



MPC Code: COMBI-Pool

LA BASSINE PROFESSIONAL

A cocoon shaped inflatable birth pool made from robust 60mm material and specifically designed for multiple use in the hospital environment.

The deep, inflated floor provides extra comfort during kneeling and squatting positions and the unique three chamber design ensures that the pool remains inflated, even if a chamber accidentally punctures. There are 4 internal handles perfectly placed to assist with positional changes and two top handles for assistance during entry and exit.

Available to purchase with liners, covers and other accessories.



PELVITUB

The Pelvitub is a fully submersible mat that can be used for kneeling, sitting or squatting in birthing pools. It is completely waterproof and easy to wipe down after use. Suction cups ensure that the mat doesn't float and it is lightweight and comfortable to use.

MPC code: PELVIK



4

MULTITRAC BIRTH SYSTEM

The Multitrac Birth System promotes close and active labours between the birthing person and partner. It is supplied with a plug-in Dullstein Birth Stool, Pelviball with fixed base, foot mat for comfortable kneeling and integrated rope system for vertical hanging. Multitrac is a complete system for supporting upright & active birth.

"Since purchasing the Multitrac earlier this year, women have been able to adopt positions that support physiological birth. The Multitrac enables the birth partner to provide support and comfort during labour and birth. It is easy to use, and the integrated rope sling has been a great tool for women."


Abigail Holmes, Deputy Head of Midwifery Cardiff and Vale University Health Board



ROPE SLINGS

Are supplied with the Multitrac as standard but are also available to purchase individually in a range of colours.

MPC code: SDIDY



MPC code: MTRAC



VARIOTRAC® SWIVEL SYSTEM

The Variotrac® swivel system is an integrated system that allows women to use an overhead rope in whichever position they like.

It has 360° swivel capability and locks at 15° increments so you can position it above a birthing pool, couch, bed, birth stool, chair or any other platform on demand. Rope slings are safely and easily attached onto any of the 5 hook positions and are available in a range of colours.

Variotrac can be mounted into the ceiling, wall or floor to suit the room.

MPC code: VARIO D (Ceiling)
MPC code: VARIO S (Floor)
MPC code: VARIO W (Wall)



Our ceiling-mounted hooks can be installed into any birth room ceiling to give women the option to vertically hang, using a rope sling and adopt their most comfortable positions.

MPC code: STAT-HAK



DULLSTEIN® BIRTH STOOL

The Dullstein® Birth Stool is designed to support upright birth and is covered with a soft imitation leather cover to enhance comfort during usage. It has sealed seams to prevent fluid ingress and is available in a choice of colours – yellow, blue and orange with height options of 33cm or 38cm.

The Dullstein® can also be combined with the perfectly shaped inlay mat to support additional active birth positions. It is lightweight, easy to wipe clean and has a max SWL of 135kg.

MPC code: DGH - DGH-alu





MPC code: KBS

CROYDE KAYA BIRTH STOOL

Strong, stable and easy to clean, this innovative birth stool is able to support a range of positions. It can be used under water for additional options in birthing pools and can also be used for rocking.





ERGOKNEELER

The innovative Ergokneeler is an ergonomic kneeling system that protects knees and promotes good musculoskeletal health.

It can enhance comfort levels for Midwives who are supporting women during active labour and helps to reduce the compression forces and postural discomfort associated with low working height positions.

Moulded in polyurethane foam with active antibacterial properties, the ergonomic design offers supported kneeling and sitting positions whilst also being lightweight, portable and easy to clean.

PELVIBALL

The Pelviball can be used on its own or in conjunction with the Multitrac or Duoetto birthing systems.

The ball is attached to a base plate to offer maximum stability and security during labour, whilst also preventing it from inadvertent rolling. The ball is easy to wipe clean, is anti-burst and easy to top up with air over time.

Optional covers are available with disposable and washable versions.

MPC code: P-ball(65) / P-ball(75)



CROYDE BIRTHING BALLS

Croyde birthing balls feature anti-burst technology and material that is 5 times thicker and more durable than standard gym balls.

MPC code: ERG001

CROYDE® BIRTHING COUCH

The innovative Croyde Birthing Couch is designed to support active and natural childbirth, helping women to find their most comfortable positions during labour and delivery. The Croyde Birthing Couch can be used as a full-length couch, folded over and used to support standing labour or used as a seat; and even be used as a double bed for post-natal resting.

Double covered in high quality, medical grade, breathable fabric, it is resistant to fluid ingress, easy to clean and compatible with hospital wipes and chlorine based cleaning solutions.

MPC code: CBC







CROYDE® POSITIONING PILLOW

A triangular shaped beanbag that comfortably supports women when sitting upright or resting. Delivering a 60° backrest in the upright position and 30° in the lower position, it shapes and moulds to the body to enhance comfort whilst avoiding having to find lots of regular pillows.

Compatible with hospital wipes and chlorine based cleaning solutions.



MPC code: CPP

A barrel shaped beanbag designed to retain its shape and support upright positions. The bag can be shaped and moulded to the specific needs of the woman and is comfortable to cuddle and rest upon. Compatible with hospital wipes and chlorine based cleaning solutions.

MPC code: CBB

CROYDE® POSITIONING PRODUCTS

When used together, the Croyde products offer a plethora of positioning options to help the woman, Midwife and birth partners to become engaged.



CROYDE® FLOOR MAT

A large, comfortable floor mat delivering space for active movement during labour. It can be folded over to be stored in a compact, half-length position and is easily carried using the integrated handles.

Compatible with hospital wipes and chlorine based cleaning solutions.



ACTIVE BIRTH





The Croyde Height Adjustable Overbed Cot glides under the bed, putting the baby in front of Mum. It allows constant and easy access, facilitating more frequent skin-to-skin contact, and promotes maternal bonding.

The mother can place the baby back in the cot without leaving the bed, reducing the risk of her falling asleep with the baby because the cot is too far away.

The Overbed Cot can be raised and lowered in one simple smooth movement to make access to the baby easier for women who have undergone ceasarean sections or complicated births.

The open design makes it easy to clean, and a wide range of colours are available to suit any room theme.

MPC code: BM/04/GS-KR-01ST







CROYDE HEIGHT ADJUSTABLE COT + STORAGE


Chosen by birth centres, postnatal areas, NICUs, SCBUs and HDUs, the Croyde Height Adjustable + Storage cot offers the convenience of customisable and practical under-cot storage.

The large cupboard is accessible from both sides of the cot with double soft-close doors, ensuring it is suitable for small rooms or tight spaces.

Height adjustment enables the cot to be raised or lowered to the desired height to limit bending or stooping, reducing musculoskeletal strain on the midwife's back and shoulders.

You can specify an optional foldable shelf or oxygen cylinder holder, and a wide range of colours are available to suit any room theme.

MPC code: BM/05/GS



CROYDE CO-SLEEPER COT

The Croyde Co-Sleeper Cot is shaped to give immediate access to the baby with the safety of lipped edges and integrated side rails. It is designed for use in hospitals and helps to deliver a home-from-home environment.

MPC code: COSLC



CROYDE BABY ASSESSMENT TABLE

Designed to take the strain out of carrying out baby assessments. The Croyde Baby Assessment table has a large, comfortable examination surface with enough space for baby and other items such as towels/incos & gloves.

The storage drawer is more than adequate to store what is required for NIPE examinations and the table is fully mobile with a stable base and brakes.

"I undertook 11 newborn examinations and can say wholeheartedly that it was a blessing.
After my shift I did not experience the usual lower back ache! For that alone, I give it 5 stars!"
Midwife, Medway NHS Foundation Trust

CROYDE BABY CHANGE STATION

The Croyde Baby Change Station has clinical application with a homely appearance. It's ideal for Birth Centres and Midwife-Led Units. The changing unit features a smooth tabletop surface with a curved upstand, deep, lockable drawers for safe storage, a soft oak finish and integrated 75mm castors with brakes for ease of movement.

The soft-close drawers provide enough space to store essential items. For example, you can store basic neonatal resuscitation equipment to replicate the home birth setup.

BABY CHANGING

Standardised equipment is then accessible, but not visible, a scenario that is well-received during diligence reviews.



MPC code: CBS-M



M-300 BABY SCALE

Class III Medically Approved.

This scale has a graduation of 15kg and is accurate to 2g up to 6kg and 5g thereafter.

It is lightweight with tare and hold functions and runs on 2 x AA batteries to deliver over 600 hours of continuous use. An adaptor is also available if required.

M-400 BABY SCALE

Class III Medically Approved.

This scale has a graduation of 20kg and is accurate to 5g up to 10kg and 10g thereafter. It is also available with an integrated digital height measure – M-400-80D.

MARSDEN

American

America

MPC code: M400

This scale has a removable baby tray which enables toddlers to be weighed if required and also includes the tare and hold functions.

The 6 x AA batteries provide up to 6000 weigh ins with an adaptor available if preferred.

CROYDE MATERNITY RECLINER

The Croyde Maternity Recliner Chair provides a multi-use bedside package, perfect for maternity wards.

The recliner facilitates ideal infant feeding positions for mother and baby. The reclining backrest allows babies to feed in the semi-recumbent chest-to-chest position that is most comfortable for the mother. Padded armrests give comfortable arm placement and support the chosen feeding position. For partners and carers, the recliner positions them perfectly for skin-to-skin contact when bonding with the baby.







The padded foot section of the Croyde Maternity Recliner gently raises the level of the feet closer to the heart, improving lymphatic drainage, and reducing swelling in the feet, ankles, and legs after birth. By elevating the feet, the lower back also benefits from reduced strain.

The chair also allows overnight stays for partners without needing additional equipment, replicating the home environment and improving bonding with birth partners.

The Croyde Infant Feeding Pillow and Footstool are also available to purchase separately.

Available in a range of colours.



CROYDE ELECTRIC MATERNITY RECLINER

The Croyde Electric Maternity Recliner Chair aids sitting, reclining, and rising at the touch of a button, and supports women who have undergone invasive surgeries. It makes the postnatal period more comfortable for women who have restricted mobility or have undergone a caesarean section by reducing the use of abdominal muscles and back strain by gently lifting them to a standing position.

The chair has a weight capacity of 120kg with an optional upgrade to 160kg (25 stones) to accommodate those needing more support.

The chair also facilitates ideal infant feeding positions for mother and baby. The reclining backrest allows babies to be fed in the semi-recumbent chest-to-chest position that is most comfortable for the mother. Padded armrests give comfortable arm placement and support the chosen feeding position.

For partners and carers, the chair positions them perfectly for skin-to-skin contact when bonding with the baby.

The Croyde Electric Maternity Recliner Chair provides a multi-use bedside package for maternity wards. It supports overnight stays without needing additional equipment, replicating the home environment and improving bonding with birth partners. The high-winged backrest gives neck and shoulder support and provides privacy in bay areas.

MPC code: CEMR-20/CEMR-25









CROYDE RECLINER CHAIR

The Croyde Recliner Chair delivers fantastic versatility for patients and carers without taking up additional floor space - its footprint is similar to a regular bedside chair.

The chair provides fantastic comfort and support and effortlessly reclines to a lying position with a single, smooth action. This flexibility allows visitors to sit or rest at a patient's bedside without needing additional furniture, even during overnight stays.

The highly durable material is designed for hightraffic environments and can be wiped down easily between uses. It is compatible with hospitalapproved wipes and chlorine-based disinfectant solutions.

All our hospital recliners are lightweight with larger castors than other chairs, making them easy to move around for cleaning and reorganising. The high backrest also means they can be moved around without bending over. The brake option ensures they can be safely locked when stationary.

Available in a range of colours.

MPC code: ASTMR









MPC code: MAX-80

CROYDE FOLD-AWAY BED

A full-length single bed with a comfortable mattress, easily deployed in just two movements. Lightweight and easy to move on wheels between rooms, it stores easily in the compact, folded position. With a solid base and no slats or mesh bed deck, cleaning is quick and simple.





MPC code: STARGAZER





CROYDE SLEEPER CHAIR

Perfect for use in hospital settings where overnight stays for partners/dependants are required. The Croyde Sleeper Chair is easily deployed from chair to comfortable, full-length bed in just a few seconds. It also features a chaise longue position. Integrated wheels make moving simple and lightweight and it is designed to be wiped-down between uses in the hospital setting.

Available in a range of colours.

"The sleeper chairs are both spacious and comfortable, whilst not taking up too much room in our side rooms. They have helped us to ensure that our patient's relatives have a better experience during overnight stays, which are often in very difficult circumstances" Inpatient Matron at Basildon & Thurrock University Hospitals NHS Foundation Trust

CROYDE ELECTRIC DOUBLE BED

Our electric profiling bed features hi-lo, backrest and thigh section adjustment via a back-lit handset control. It is available in 140cm or 120cm widths, or as a 90cm single bed if space is tight.

Choose from a range of lacquered wood finishes to complement your home-fromhome environment. Perfect for use in bereavement suites and birth centres.

The bed has a weight capacity of 315kg and has integrated CPR release for emergency situations. It is supplied with a hospital specification mattress and can be cleaned with approved wipes and disinfectants.



MPC code: TENERO











CROYDE WALL BED

The Croyde Wall Bed delivers a double bed in hospital rooms with limited space. The bed can be raised and lowered using just one hand thanks to the counter balanced spring mechanism. A hospital specification mattress fits perfectly to the frame and easily folds away with the bed.

Each Wall Bed is individually assembled to suit your requirements. Cabinetry can be adapted to accommodate gas systems, nurse call systems and other fixed items. Integrated lighting and power is optional and a comprehensive delivery and installation service is available. Single bed options are also available for smaller rooms.



The Croyde Wall Bed can be ordered as a stand-alone unit or with alongside cabinetry to suit your room(s). Storage units can be configured with wardrobes, cupboards, shelves or drawers. The hospital specification can be cleaned with disinfectant solutions, is waterproof, breathable and zipped with a protective waterfall flap.

MPC code: WALLBED

CROYDE STATIC DOUBLE BED

Our double bed has been designed to provide the same high comfort as the electric version but is suited to smaller budgets.

The high headboard and low footboard give the bed a homely aesthetic rather than a clinical one, promoting better sleep for patients and partners.

There is a range of colours and finishes available, making the room feel more homely. The bed is perfect for bereavement suites, where parents want a sympathetic and personal environment.




CROYDE LED SKY CEILINGS

Bringing the outside – inside. LED Sky Ceilings help to create a more expansive, relaxed environment. Designed to help reduce anxiety and promote feelings of calmness and warmth, they can be installed into any tiled ceiling.

They are popular in pool rooms, bereavement suites, waiting areas and rooms with little or no natural light.

Available in a wide range of images and sizes.



MPC code: LED SKY





MPC code: ROUND / AVOCADO

CROYDE STARRY SKY CEILINGS

A range of ceiling shapes and designs to enhance the room appearance. Twinkling stars and LED edge lighting create a whole new environment when the lights are low.

Excellent for use in pool rooms and can be tailor-made to match the exact shape of the pool.



CROYDE MOOD TUBE

A mood enhancing column of light that automatically cycles through an array of colours to deliver a unique sensory experience.

Used as a focal point in the room, it can help create a more relaxed and soothing environment.

MPC code: CHROMA

"The mood tube is a lovely, calming feature. The women love birthing their babies in this room now."

Birth Centre Manager
Stepping Hill Hospital, Stockport

CROYDE LIGHT CRYSTAL

The Croyde Light Crystal cycles through a magical world of colours to deliver a calming, sensory experience.


It is placed in the corner of the room and patterns of light are projected through the crystal dome to produce a mesmerising, light display.

The crystal works straight out of the box and just needs to be plugged in with no ongoing maintenance.

Perfect for areas striving to deliver relaxed environments.



MPC code: DOME



CROYDE AIR TUBE

Experience the captivating display of swirling beads as they spiral through the Croyde Air Tube.

The beads in the tube are propelled upwards and cascade down, creating a beautiful vortex pattern.

A similar effect to bubbles in a bubble tube but without the necessary maintenance!

MPC code: PASSIVE



MATERNITY CHAIR

Croyde maternity ward chairs are a fantastic addition to any unit and are ideal for use in postnatal wards and birth rooms alike.

They have exceptionally comfortable viscoelastic foam seating to enhance the user's sitting/resting experience and a stylish, supportive design.

Available in a wide range of colours, they can be ordered to suit any room décor. The vinyl fabric is also infection control compliant and designed to be wiped down in-between use.

Manufactured in the UK to exacting quality standards, the frames are stable, robust and provided with a 5 year warranty.



Colour coordinate!

Croyde chairs can all be colour matched in a wide range of colours. See our website for the available selection.

VISITOR

CHAIR

Croyde visitor chairs are comfortable, practical and can be colour coordinated to patient chairs and lockers.

They are available with a choice of fabric colours to complement modern room designs and colour schemes; whilst also having comfortable foam seating to enhance the user experience.

Manufactured in the UK using only the highest quality materials, they are strong, durable and designed for use in the hospital setting.



OVERBED TABLE

Croyde Overbed Tables are height adjustable and designed to allow the table to be used equally well with a bed or chair with its U-shaped base.

They are lightweight, easy to move on wheels, durable for longevity of use and easy to clean.

Table tops have lipped edges to prevent items sliding off and are available in blue, grey or beech finishes.

Tilting or non-tilting top options are available.



CROYDE BEDSIDE LOCKERS

Croyde Bedside Lockers offer significant bed space storage with two drawers (top drawer lockable) and one large cupboard. They are equipped with wheels for ease of movement and are designed to be cleaned in hospital wards.



CROYDE SUTURING COUCH

The Croyde Suturing Couch features electric positioning for height, backrest angle and tilt position.

It is supplied as standard with adjustable lithotomy leg rests, matching head support cushion, side support loops, debris tray and paper roll holder. An optional leg extension plate is also available.



The 70cm platform width enhances comfort during usage and the large castors and centrally operated brakes make it lightweight and easy to transfer between rooms.





CROYDE EXAMINATION COUCHES

A range of electric and hydraulically adjustable examination couches, all with excellent low height position for patient entry/exit.

Choose from 2 section or 3 section models and options are available for wheels or feet to suit the purpose.

Available in a range of colours.



GRACIELLA GYNAE EXAMINATION CHAIR

Electronic adjustment of the backrest, hi-lo, leg supports & trendelenburg tilt, make adjusting the Graciella exceptionally easy for optimised patient comfort

The pre-set entry and examination positions also coordinate multiple movements to quickly achieve optimum placement.

CROYDE DIASYS EXAMINATION LIGHT

A superb quality LED examination light capable of delivering high-level illumination for minor procedures.

Hands free brightness adjustment and automatic switch-on when you pull the light head into position, it is easy and practical to use when suturing.

Turns off after 30 minutes inactivity to avoid unnecessary usage.



CROYDE OPERATOR AND SADDLE STOOLS

Height adjustable operator stools and saddle stools. Comfortable seating with options for wheels, feet and brake-on seating.

Available in a range of colours.



CROYDE MINOR OPS E1 LIGHT

A superb quality LED examination light capable of delivering high-level illumination for minor procedures.

The automatic switch-on feature activates when you pull the light head into position and turns off after 30 minutes inactivity to avoid unnecessary usage. It features hands free brightness adjustment and is easy & practical to use when suturing.



MPC code: MAR-LED E1



CROYDE MIMMAMÀ INFANT FEEDING CHAIR

Specifically designed for infant feeding to accommodate a variety of different positions including cradle, cross and rugby ball options.

Ideal for twin feeding due to the dual backrest spaces. There is excellent support for the lower back, arms and shoulders and available with the optional footrest.

Available in a range of colours.

MPC code: 365900

MOBILE INFANT FEEDING CHAIR

This tailor-made chair is designed to optimise comfort, with features allowing the adjustment of height, armrest height and angle, with backrest reclining up to 45°. The chair comes with head and lumbar support pillows to optimise bespoke positioning and is also available with a tiltable footstool.

This chair is easy to transport between rooms on 4 lockable castors and is easy to clean with wipe-down upholstery.

Available in a range of colours.





TIPPER TUB

This innovative mobile baby bath enhances caregiver ergonomics and eliminates the need to manually lift and carry heavy bowls of water.

The integrated lifting column allows the tub to be raised to the height of the sink or drain where it is then tilted without any hand contact to empty without strain. The bowl is ergonomically shaped, heat-insulated to retain the warmth of the water and one-piece to make cleaning exceptionally easy.

Available in a choice of colours.



PRODUCT ORDERING CODES

Products are available to order referencing the NHS Supply Chain frameworks using the codes below.

Product Name	MPC Code	Page Number
AVE 2 Birthing Bed	BORPPB-AXDUO	2
AVE "Active" Birthing Bed	PPA - AB36	3
Oceanis Birth Pool	OCEANIS	4
Pelvitub	PELVIK	4
La Bassine Pool	LBPRO	5
Combipool	COMBI-Pool	5
Multitrac Birth System	MTRAC	6
Rope Slings	SDIDY	6
Variotrac Swivel System (Ceiling)	VARIO D	7
Variotrac Swivel System (Floor)	VARIO S	7
Variotrac Swivel System (Wall)	VARIO W	7
Static Ceiling Hook	STAT-HAK	7
Dullstein Birth Stool	DGH/DGH-alu	8
Croyde Kaya Birth Stool	KBS	8
Pelviball	P-BALL(65)/P-BALL(75)	9
Birthing Ball	BBB(65)/BBB(75)	9
Ergokneeler	ERG001	9
Croyde Birthing Couch	CBC	10
Croyde Positioning Pillow	CPP	10
Croyde Birthing Beanbag	CBB	10
Croyde Floor Mat	CFM	11
Croyde Height Adjustable Cot	BM/04/GS-KR-01ST	12
Croyde Height Adjustable Cot + Storage	BM/05/GS	13
Croyde Co-Sleeper Cot	COSLC	14
Croyde Baby Change Station	CBS-M	14
Croyde Baby Assessment Table	SPTM-02	15
M-300 Baby Scale	M300	15
M-400 Baby Scale	M400	15
Croyde Maternity Recliner	ASTCMR	16
Croyde Maternity Recliner Croyde ElectricMaternity Recliner	CEMR-20/CEMR-25	17
Croyde Recliner Chair	ASTMR	18
	MAX-80	
Croyde FoldAway Bed Croyde Sleeper Chair		18
Croyde Sieeper Criali Croyde Double Bereavement Suite Bed	STARGAZER	
	TENERO	20
Croyde Static Double Bed	ABDB	20
Croyde Wall Bed	WALLBED	21
Croyde LED Sky Ceilings	LED SKY	22
Croyde Starry Sky Ceiling	ROUND/AVOCADO	22
Croyde Mood Tube	CHROMA	23
Croyde Light Crystal	DOME	23
Croyde Air Tube	PASSIVE	23
Croyde Maternity Chair	E600	24
Croyde Visitor Chair	F833	24
Croyde Overbed Table	PT10K/PT11K	25
Croyde Bedside Locker	VISA4	25
Croyde Suturing Couch	NV8683	26
Graciella Gynae Chair	GRAC-CSS	26
Croyde Operator & Saddle Stools	MC6164/MC6144	26
Croyde Examination Couches	SM2560/SM3560	27
Croyde Diasys Examination Light	DIASYS-MOB-S0-UK	27
Croyde marLED E1 Examination Light	MAR-LED E1	27
Croyde MimmMa Breast Feeding Chair	365900	28
Mobile Breastfeeding Chair	STSR/EHOC-HV-K	28
Tipper Tub	TT-24000	28
Croyde MimmMa Breast Feeding Chair	365900	24
Mobile Breastfeeding Chair	STSR	24
Tipper Tub	TT-24000	24

SCAN THIS CODE BELOW TO VISIT THE EQUIPMENT WEBSITE AND VIEW EACH ITEM IN MORE DETAIL:



ALTERNATIVELY, YOU CAN VISIT: WWW.CROYDEMEDICAL.CO.UK

If you would like to discuss the specifications or suitability of any of the equipment in this directory, please call our helpline on 01367 241194 for further assistance.



Maternity Equipment Specialists

CONTACT US

Tel: 01367 241194 International Tel: 00 44 1367 241194 Email: info@croydemedical.co.uk www.croydemedical.co.uk

Purchase orders should be sent to: info@croydemedical.co.uk

or faxed to: 01367 241657

Croyde Medical, Unit 7, Regal Way, Faringdon, Oxon SN7 7BX

